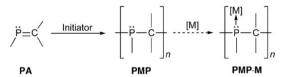
Macromolecular complexation of poly(methylenephosphine) to gold(1): a facile route to highly metallated polymers[†]

Bronwyn H. Gillon, Brian O. Patrick and Derek P. Gates*

Received (in Berkeley, CA, USA) 13th December 2007, Accepted 2nd March 2008 First published as an Advance Article on the web 28th March 2008 DOI: 10.1039/b719199e

Alternating phosphorus-carbon polymers are found to be effective ligands for gold(1) to afford $[MesP(AuCl)-CPh_2]_n$, a new class of macromolecule with high gold content.

Macromolecules possessing phosphorus atoms in the main chain possess unique chemical functionality and attractive properties. Importantly, phosphorus polymers are of interest for their specialty applications as electroluminescent devices, sensors, biomaterials, and as catalyst supports.^{1,2} The difficulty in finding suitable methods to incorporate phosphorus atoms into long chains is the major challenge for researchers in this area. We are tackling this problem by developing the addition polymerization of phosphaalkenes (PA) to afford homo- or co-polymers (Scheme 1).^{3–6} The resultant polymers, called poly(methylenephosphine)s (PMP), are an unprecedented class of macromolecule which possess alternating phosphorus and carbon atoms.

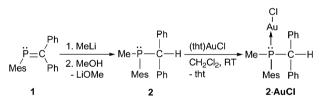


Scheme 1 The addition polymerization of a phosphaalkene (PA) to afford poly(methylenephosphine) (PMP) and the proposed functionalization of the polymer through coordination to transition metal to give PMP-M.

An appealing feature of PMP is its potential chemical functionality through the phosphine moieties. We are particularly interested in exploiting PMP as a precursor to well-defined metal-containing macromolecules PMP-M.⁷ When choosing target metals for coordination studies, gold(1) attracted our attention. Gold(1) has a high affinity for phosphine ligands and exhibits a tendency to form linear P–Au–X complexes which would permit high Au loadings in the densely substituted PMP-M. Moreover, gold-containing polymers are attracting considerable interest due to their exciting potential applications in nanochemistry, catalysis, and chemosensors.^{8,9} Herein, we report the preparation of soluble gold-containing

macromolecules with high gold loadings through the macromolecular complexation of PMP to Au(I).

We evaluated the potential for PMP to act as a ligand for transition metals by studying the reactivity of the molecular model **2** with Au(1). Model compound **2**, which was prepared from **1**,¹⁰ was treated with (tht)AuCl (tht = tetrahydrothiophene) in CH₂Cl₂ solution. Monitoring the reaction progress by ³¹P NMR spectroscopy showed that the signal for **2** at -23.0 ppm was consumed and replaced by a new signal at 16.0 ppm assigned to the coordination compound **2**·AuCl (see Fig. 1(a) and (b)).‡ Slow diffusion of EtOH into a concentrated CH₂Cl₂ solution of the product afforded analytically pure **2**·AuCl which was characterized by elemental analysis, EI MS (M⁺, m/z = 564) and X-ray crystallography. The ¹H and ¹³C NMR spectra of the crystals in C₆D₆ solution are consistent with the formulated structure of **2**·AuCl.



The molecular structure of 2-AuCl (Fig. 2) displays similar metrical parameters to model compound 2.§ One interesting feature of 2 AuCl is that electron group geometry about the P atom is close to tetrahedral as evidenced by a widening of the C–P–C bond angles with respect to 2 [2 AuCl: avg. = $107.0(3)^{\circ}$ vs. 2: avg. = $102.7(1)^{\circ}$]. The P-Au and Au-Cl bonds [P(1)-Au(1) = 2.257(1) Å; Au(1)-Cl(1) = 2.305(1) Å) are at the long end of the range observed for similar gold(I)-phosphine complexes [Au-Cl: 2.21-2.26 Å; Au-Cl: 2.23-2.31 Å].11 Interestingly, the P-Au-Cl bond angle deviates slightly from linearity $[P(1)-Au(1)-Cl(1) = 175.69(4)^{\circ}]$ with the Cl bending towards the less hindered P-Me moiety. The closest Au···Au contact of 9.47 Å in 2 AuCl is much longer than would be expected if aurophilic interactions were present (ca. 3 Å).¹² These observations are not surprising since bulky gold(I) phosphines show bent Cl-Au-P angles [e.g. (m-tolyl)₃PAuCl: $Cl-Au-P = 175.1(1)^{\circ}$ and often do not show aurophilic interactions.13 However, the absence of intermolecular Au. Au interactions in the solid state structure of 2-AuCl does not rule out the possibility of intramolecular aurophilic interactions in gold(I) polymer 3-AuCl.

With model complex 2 AuCl in hand, our next objective was to study the metallation of the polymer. The anionic polymerization of 1 in glyme using *n*-BuLi as the initiator afforded

Department of Chemistry, University of British Columbia, 2036 Main Mall, Vancouver, British Columbia, V6T 1Z1, Canada. E-mail: dgates@chem.ubc.ca; Fax: +1 (604) 822-2847; Tel: +1 (604) 822-9117

[†] CCDC 665759. For crystallographic data in CIF or other electronic format see DOI: 10.1039/b719199e

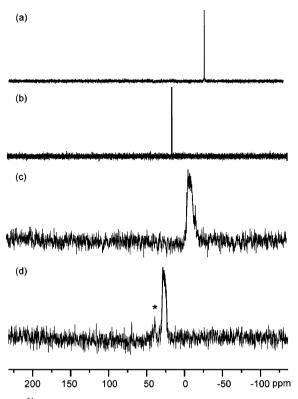
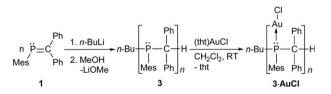


Fig. 1 ³¹P NMR (CD₂Cl₂, 300 K) spectra of (a) model compound **2**, (b) gold complex **2**·AuCl, (c) polymer **3** and (d) coordinated polymer **3**·AuCl. * Tentatively assigned to phosphine oxide moieties (*cf.* **3**·O $\delta_{31p} = 47$; see ref. 3).

PMP 3 ($M_n = 38\,900 \text{ g mol}^{-1}$, PDI = 1.34).⁴ In an attempt to prepare complexed polymer 3·AuCl, the phosphine polymer 3 was treated with (tht)AuCl (1 equiv. per P) at room temperature in CH₂Cl₂ solution.¶ After 1 h, an aliquot was removed from the reaction mixture and analyzed by ³¹P NMR spectroscopy. Remarkably, the broad resonance for the uncomplexed polymer 3 ($\delta = -7$; Fig. 1(c)) was entirely consumed and was replaced by a new broad resonance assigned to 3·AuCl ($\delta =$ 25; Fig. 1(d)). For comparison, a similar downfield shift is observed for the model compound (2 vs. 2·AuCl: $\Delta \delta = 39$; 3 vs. 3·AuCl: $\Delta \delta = 32$). The gold-containing polymer 3·AuCl was purified by precipitation of a concentrated CH₂Cl₂ solution with hexanes. The resultant white powder was further characterized by ¹H and ¹³C NMR spectroscopy.



The novel gold-containing polymer **3**·AuCl was also characterized by triple detection GPC in THF solution. Importantly, the absolute number average molecular weight for **3**·AuCl ($M_n = 71600 \text{ g mol}^{-1}$) increased substantially upon coordination to gold (*cf.* **3**: $M_n = 38900 \text{ g mol}^{-1}$). The molecular weight of **3**·AuCl is the highest yet observed for a PMP-based polymer and is consistent with a high degree of P-metallation. The polydispersity indices for **3** and **3**·AuCl are

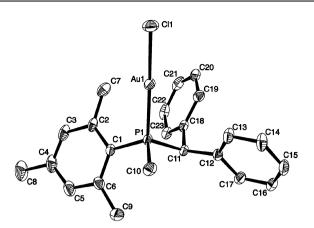


Fig. 2 Molecular structure of **2**·**AuCl** (50% probability ellipsoids). Hydrogen atoms are omitted for clarity. Selected bond lengths (Å): P(1)-C(1) = 1.852(4); P(1)-C(10) = 1.833(4); P(1)-C(11) = 1.875(4);P(1)-Au(1) = 2.257(1); Au(1)-Cl(1) = 2.305(1). Selected bond angles (°): C(1)-P(1)-C(10) = 109.0(2); C(1)-P(1)-C(11) = 105.7(2); C(10)-P(1)-C(11) = 106.3(2); C(1)-P(1)-Au(1) = 115.2(1); C(10)-P(1)-Au(1) = 117.2(1); C(10)-P(1)-Au(1) = 117.2(1); P(1)-Au(1)-Cl(1) = 175.69(4).

both narrow (3: PDI = 1.34; 3·AuCl: PDI = 1.29) which suggests that the integrity of the backbone is retained upon coordination. Thermogravimetric analysis of 3·AuCl revealed an onset temperature of polymer degradation ($T_{\text{onset}} = 325 \,^{\circ}$ C) which is considerably higher than that for uncomplexed 3 ($T_{\text{onset}} = 265 \,^{\circ}$ C).³ Remarkably, after heating to 1000 $^{\circ}$ C a shiny, lustrous residue was obtained. The residue was 40% of the initial mass of 3·AuCl which is consistent with the expected gold content (36%). We speculate that this residue is composed primarily of elemental gold. Further studies are under way to confirm this hypothesis and to investigate the potential use of these polymers as polymer-supported catalysts or precursors to well-defined gold nano-structures.

Notes and references

‡ Synthesis of [Mes(Me)(CPh₂)P·AuCl] (2·AuCl): To a stirred solution of (tht)AuCl¹⁴ (20 mg, 0.06 mmol) dissolved in CH₂Cl₂ (1 mL) was added model compound 2^{10} (21 mg, 0.06 mmol) in CH₂Cl₂ (4 mL). The reaction was monitored by ³¹P NMR spectroscopy ($\delta = 16.0$) and after 1 h the solvent was removed in vacuo leaving a white residue. The product was extracted with toluene $(3 \times 2 \text{ mL})$ and the solvent removed in vacuo to afford 2-AuCl as a colourless solid (33 mg, 94%). X-Ray quality crystals were obtained from slow diffusion of EtOH into a concentrated solution of 2 AuCl in CH₂Cl₂. ³¹P NMR (CD₂Cl₂, 162 MHz): δ (ppm): 16.0 (s). ¹H NMR (C₆D₆, 400.13 MHz): δ (ppm): 7.65 (d, ${}^{2}J_{HH} = 8$ Hz, 2H, Ph-*H*), 7.17 (m, 2H, Ph-*H*), 7.04 (m, 3H, Ph-*H*), 6.84 (m, 3H, Ph-*H*), 6.45 (br s, 2H, *m*-Mes-*H*), 4.52 (d, ${}^{2}J_{PH} = 16 \text{ Hz}, 1\text{H}, P-CPh_{2}H), 2.23 (s, 6\text{H}, o-CH_{3}-Mes), 1.89 (s, 3\text{H}, p-CH_{3}-Mes), 1.15 (d, {}^{2}J_{PH} = 9 \text{ Hz}, 3\text{H}, P-CH_{3}). {}^{13}C \text{ NMR} (CDCl_{3}, 75.5)$ MHz) (assignments made with the aid of HMQC experiments) δ (ppm): 143.3 (d, ${}^{1}J_{CP} = 10$ Hz, *i*-Mes-C), 142.1 (br s, Mes-C), 137.7 (i, Mes-C), 136.7 (s, Mes-C), 132.1 (d, J = 9 Hz, Ph-C), 130.1–127.8 (m, Ph-C), 52.8 (d, ${}^{1}J_{CP} = 32$ Hz, P-CH), 25.7 (d, ${}^{3}J_{CP} = 9$ Hz, o-Mes-CH₃), 21.2 (s, p-Mes-CH₃), 16.8 (d, ${}^{1}J_{CP} = 35$ Hz, P-CH₃). MS (EI, 70 eV): m/z (%) = 564 (0.4) [M⁺], 332 (50) [M⁺ – AuCl], 167 (100) [CHPh2⁺], 165 (50) [PMeMes⁺], 119 (15) [Mes⁺]. Anal. Calc. for C₂₂H₂₁PAuCl: C, 48.91; H, 4.46. Found: C, 50.38; H, 4.75%. § Crystal data for 2·AuCl: $C_{23}H_{25}PAuCl\cdot 1/2CH_2Cl_2$, M = 607.28, monoclinic, space group C2/c (#15), a = 17.031(1), b = 7.7689(5),c = 35.310(3) Å, $\alpha = 90$, $\beta = 93.431(4)$, $\gamma = 90^{\circ}$, V = 4663.5(6) Å³,

T = 173(2) K, Z = 8, μ (Mo K α) = 66.13 cm⁻¹, $d_{calc} = 1.730$ g cm⁻³, 30781 reflections measured, 5534 unique reflections ($R_{int} = 0.0524$) which were used in all calculations. The final $R_1(F)$ was 0.0304, wR_2 (on F2) was 0.0722. CCDC 665759. For crystallographic data in CIF or other electronic format see DOI: 10.1039/b719199e.

¶ Synthesis of n-Bu(MesP(AuCl)CPh₂)_nH (3·AuCl). To a stirred solution of (tht)AuCl (45 mg, 0.14 mmol) in CH₂Cl₂ (5 mL) was added polymer 3⁴ (45 mg, M_n = 38 900 ± 800 g mol⁻¹, PDI = 1.34 ± 0.03) in CH₂Cl₂ (5 mL). The reaction was monitored by ³¹P NMR (δ = 24) and after 1.5 h the solvent was removed *in vacuo* leaving a yellow solid. The polymer was precipitated from CH₂Cl₂ (1 mL) and cold hexanes (15 mL). After filtration, the solvent was removed *in vacuo* affording 3-AuCl as a pale yellow solid (58 mg, 74%). ³¹P NMR (CD₂Cl₂, 162.0 MHz): δ (ppm): 24 (br). ¹H NMR (CDCl₃, 300 MHz): δ (ppm): 9.0–6.5 (Ar-H), 2.4–1.7 (Me-H). ¹³C NMR (CDCl₃, 75.5 MHz): δ (ppm): 146.5 (br, Mes-C), 142.2 (br, Mes-C), 138.0 (br, Mes-C), 132–124 (br mult, Ph-C), 52.1 (br, P-C-P), 23.1 (br, *o*-CH₃), 28.2 (br, *p*-CH₃). GPC-LLS (g mol⁻¹): M_w = 71 600 ± 600 g mol⁻¹, PDI = 1.29 ± 0.01), dn/dc = 0.16 (as determined by 100% mass recovery methods). Satisfactory elemental analyses could not be obtained.

- For general reviews, see: (a) J. E. Mark, H. R. Allcock and R. West, *Inorganic Polymers*, Oxford University Press, New York, 2nd edn, 2005; (b) T. Baumgartner and R. Réau, *Chem. Rev.*, 2006, **106**, 4681; (c) H. R. Allcock, *Chemistry and Applications of Polyphosphazenes*, John Wiley & Sons, Hoboken, NJ, 2003; (d) K. J. T. Noonan and D. P. Gates, *Annu. Rep. Prog. Chem., Sect. A: Inorg. Chem.*, 2007, **103**, 407.
- 2 For recent developments in phosphorus polymer chemistry, see for example: (a) K. Huynh, A. J. Lough and I. Manners, J. Am. Chem. Soc., 2006, 128, 14002; (b) K. Naka, T. Umeyama, A. Nakahashi and Y. Chujo, Macromolecules, 2007, 40, 4854; (c) Y. Morisaki, Y. Ouchi, K. Naka and Y. Chujo, Chem.-Asian J., 2007, 2, 1166; (d) L. A. Vanderark, T. J. Clark, E. Rivard, I. Manners, J. C. Slootweg and K. Lammertsma, Chem. Commun., 2006, 3332; (e) M. Raab, G. Schick, R. Fondermann, M. Dolg, W. Henze, U. Weynand, R. M. Gschwind, K. Fischer, M. Schmidt and E. Niecke, Angew. Chem., Int. Ed., 2006, 45, 3083; (f) H. C. Su, O. Fadhel, C. J. Yang, T. Y. Cho, C. Fave, M. Hissler, C. C. Wu and R. Réau, J. Am. Chem. Soc., 2006, 128, 983; (g) T. Baumgartner and W. Wilk, Org. Lett., 2006, 8, 503; (h) T. Baumgartner, W. Bergmans, T. Kárpáti, T. Neumann, M. Nieger and L. Nyulászi, Chem.-Eur. J., 2005, 11, 4687; (i) T. J. Clark, J. M. Rodezno, S. B. Clendenning, S. Aouba, P. M. Brodersen, A. J. Lough, H. E. Ruda and I. Manners, Chem.-Eur. J., 2005, 11, 4526; (j) L. B. Han, Z. X. Huang, S. Matsuyama, Y. Ono and C. Q. Zhao, J. Polym. Sci., Part A: Polym. Chem., 2005, 43, 5328; (k) S. Kawasaki, J. Ujita, K. Toyota and M. Yoshifuji, Chem. Lett., 2005, 34, 724; (l) R. C. Smith and J. D. Protasiewicz, J. Am. Chem. Soc., 2004, 126, 2268.

- 3 C.-W. Tsang, M. Yam and D. P. Gates, J. Am. Chem. Soc., 2003, 125, 1480.
- 4 K. J. T. Noonan and D. P. Gates, *Angew. Chem., Int. Ed.*, 2006, **45**, 7271.
- 5 K. J. T. Noonan, B. O. Patrick and D. P. Gates, *Chem. Commun.*, 2007, 3658.
- 6 B. H. Gillon and D. P. Gates, Chem. Commun., 2004, 1868.
- 7 We have shown that **PMP**-containing copolymers are effective supports in Pd-catalyzed Suzuki cross-coupling. However, well defined Pd complexes have not been isolated. See C.-W. Tsang, B. Baharloo, D. Riendl, M. Yam and D. P. Gates, *Angew. Chem.*, *Int. Ed.*, 2004, **43**, 5682.
- 8 Much of this work has been in the area of solid state gold coordination polymers that, with the exception of gold(1) polyynes, tend to lose their polymeric structure in solution. For an excellent review, see: R. J. Puddephatt, *Coord. Chem. Rev.*, 2001, 216–217, 313. For selected recent examples, see: (a) M. J. Katz, H. Kaluarachchi, R. J. Batchelor, A. A. Bokov, Z.-G. Ye and D. B. Leznoff, *Angew. Chem., Int. Ed.*, 2007, 46, 8804; (b) C. A. Wheaton and R. J. Puddephatt, *Angew. Chem., Int. Ed.*, 2007, 46, 4461; (c) E. C. Constable, C. E. Housecroft, M. Neuburger, S. Schaffner and E. J. Shardlow, *Dalton Trans.*, 2007, 2631; (d) C. A. Wheaton, M. C. Jennings and R. J. Puddephatt, *J. Am. Chem. Soc.*, 2006, 128, 15370; (e) U. Siemeling, D. Rother, C. Bruhn, H. Fink, T. Weidner, F. Träger, A. Rothenberger, D. Fenske, A. Priebe, J. Mauer and R. Winter, *J. Am. Chem. Soc.*, 2004, 43, 5714.
- 9 Gold(1) containing polymers with covalent backbones are less common. For a recent example of a polyphosphole–gold(1) macromolecule, see: M. Sebastian, M. Hissler, C. Fave, J. Rault-Berthelot, C. Odin and R. Réau, *Angew. Chem., Int. Ed.*, 2006, **45**, 6152. This polymer is insoluble. For a recent example of a soluble polyphosphazene–gold(1) polymer, see: C. Diaz, M. L. Valenzuela, G. A. Carriedo, F. J. Garcia-Alonso and A. Presa, *Polym. Bull.*, 2006, **57**, 913.
- 10 B. H. Gillon, K. J. T. Noonan, B. Feldscher, J. M. Wissenz, Z. M. Kam, T. Hsieh, J. J. Kingsley, J. I. Bates and D. P. Gates, *Can. J. Chem.*, 2007, 85, 1045.
- 11 See, for example: (a) R. C. Bott, P. C. Healy and G. Smith, Polyhedron, 2007, 26, 2803; (b) E. C. Alyea, G. Ferguson and S. Kannan, Polyhedron, 2000, 19, 2211; (c) R. C. Bott, G. A. Bowmaker, R. W. Buckley, P. C. Healy and M. C. S. Perera, Aust. J. Chem., 2000, 53, 175; (d) E. C. Alyea, G. Ferguson, J. F. Gallagher and J. Malito, Acta Crystallogr., Sect. C: Cryst. Struct. Commun., 1993, 49, 1473.
- 12 H. Schmidbaur, Gold Bull., 1990, 23, 11.
- 13 C. S. W. Harker and E. R. T. Tiekink, Acta Crystallogr., Sect. C: Cryst. Struct. Commun., 1991, 47, 878.
- 14 R. Usón, A. Laguna, M. Laguna, D. A. Briggs, H. H. Murray and J. P. Fackler, Jr, *Inorg. Synth.*, 1989, 26, 85.